

TROCELLEN FLOORING UNDERLAY

Construction

Flooring Underlay

The impact sound spreads between a room and the underlying one, due to the vibrations of the horizontal partitions strained.

Thanks to the sound insulation of the partition, it is possible to reduce the transmission towards the underlying environment from that in which the sound is generated.

The Impact Sound Level Index Lnw represents the capability of a horizontal partition to reduce impact noises. It is evaluated by means of a tapping machine on the floor and by measuring the perceived noise level in the environment below.



The Italian Decree of the President of the Council of Ministers – 5 December 1997 – defines the minimum values for the Impact Sound Level Index L'nw (measured on site), classified according to the intended use of the building. The use of resilient materials allows to satisfy the requirements of the Decree.

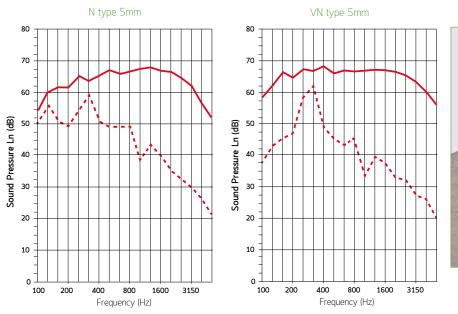
TROCELLEN N and VN

Cross-linked polyethylene foam able to maintain mechanical and acoustic characteristics stable in the time.


The high compression resistance makes this material ideal for building "floating flooring", even when the flooring - tile system laid on top is particularly heavy. The impact sound insulation value is 26 dB (see graphs).







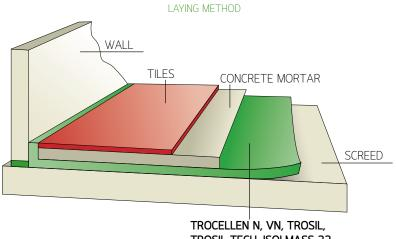
GRAPHS SHOWING REDUCTION OF IMPACT SOUND



(MEASURES TO BE MADE WITH CONCRETE MORTAR 180 KG/M³)

U|2

TECHNICAL DATA					
TECHNICAL CHARACTERISTICS	NORM	UNIT	TROCELLEN N	TROCELLEN VN	
Description			Chemically cross-linked polyethylene foam	Physically cross-linked PÉ foam	
Density	EN ISO 845	kg/m³	30	30	
Thickness	EN ISO 1923	mm	3 - 5 - 10	2 - 3 - 5	
Colour	BASE Spec.		anthracite	anthracite	
Reaction to fire	UNI 8457/UNI 9174		NA	NA	
Compression stress strength at 10%	EN ISO 3386/1	kPa	19	13	
Water vapour diffusion factor (µ-value)	EN 12086 EN ISO 12572		≥ 2000	≥ 2000	
Water assorption after 28 days	ISO 2896	Vol.%	<3	< 2	
Dimensional stability (< 5%)	ISO 2796	°C	100	95	
Thermal conductivity coefficient at 10 °C (λ -value)	EN 12667	W/mK kcal/mh°C	0,0359 0,0309	0,0344 0,0296	
Dynamic stiffness s't= s'	EN 29052-1	dB	3 mm= 140 - 5mm=192 - 10mm=79	NA	
Impact sound insulation ∆Lw (mortar 180 kg/m²)	EN ISO 140/6-8 EN ISO 717/2	MN/m³	3 mm=26 - 5mm=27 - 10mm=28	5 mm= 23,5	



TROSIL TECH, ISOLMASS 22

TROSIL® - TROSIL TECH®

Main characteristics:

- $\cdot\,$ Flexible and elastic
- Light and waterproof
- High mechanical strength
- Mould and insect resistant
- Non-rotting
- $\cdot\,$ Easy to install
- CFC-free

TROSIL®

Sound insulation of new generation, against impact sound, manufactured by **TROCELLEN** for comfortable and quiet living. Produced using soft cross-linked polyolefin foam offering excellent mechanical strength as well as sound and thermal insulation.

TROSIL TECH®

Sound insulation of new generation against impact sound, manufactured by **TROCELLEN** for comfortable an quiet living.

Produced using soft cross-linked polyolefin polymer foam laminated to nonwoven polyester fiber, with excellent dynamic stiffness.





TECHNICAL DATA					
TECHNICAL CHARACTERISTICS	NORM	UNIT	TROSIL	TROSIL TECH	
Description			Chemically cross-linked PE foam	Chemically cross-linked PE foam laminated with polyester fiber	
Density	EN ISO 845	kg/m³	30	30*	
Thickness	EN ISO 1923	mm	4 - 5 - 10	10	
Colour	BASE Spec.	-	beige	PE beige – fiber white	
Roll size		m	thickness: 4 mm: 1,50x50 - 5 mm: 1,50x50 10 mm: 1,50x40 - 10 mm (battened): 1,50x25	1,50x25	
Compression stress strength	EN ISO 3386/1	kPa	10%: 13,6 - 25%: 31,6 - 50%: 89,9	10%: 2,27 - 25%: 8,77 50%: 34,18	
Water absorption after 28 days	ISO 2896	Vol.%	<3	< 3*	
Dimensional stability (< 5%)	ISO 2796	°C	75	85	
Thermal conductivity coefficient at 10 °C ($\lambda\text{-value})$	EN 12667	W/mK kcal/mh°C	0,0359 0,0317	0,0359* 0,0317*	
Impact sound insulation ΔLw (mortar 180 kg/m ²)	EN ISO 140/6-8 EN ISO 717/2	dB	thickness: 4 mm: 28 - 5 mm: 28 10 mm: 36	thickness 10 mm: 33	
Dynamic stiffness s't	EN 29052-1	MN/m ³	thickness: 4 mm: 73 (s't = s') 5 mm: 52 (s't = s') – 10 mm: 19 (s't = s')	thickness 10 mm: 9	

* Values for PE foam

The information contained herein is based on our experiences. They are not legally guaranteed and are indicative only. It is up to designers and users to decide whether or not the product is suitable for its intended use. Also assuming liability arising from the use of the products mentioned. Trocellen Italia SpA reserves the right at any time to make changes to the packaging, size and colour, without notice, due to business needs.

INSTALLATION INSTRUCTIONS

TROSIL and **TROSIL TECH** must be installed using the "floating floor" technique, preparing a foundation of light-weight concrete to cover all pipes.

Clean thoroughly and position **TROSIL** or **TROSIL TECH** over the full surface. Take care to overlap the the rolls at least 5 cm and to splice tightly with the adhesive tape Join Band, in order to avoid creating "sound bridges".

For non-battened **TROSIL** thicker than 5 mm, to prevent the penetration of sand or mortar, match perfectly the rolls and use the adhesive tape Join Band.

TROSIL TECH must be positioned with the polyester face down and the joints covered with the adhesive tape Join Band. Exceeding material can be cut after the floor has been laid, if in direct contact with the vertical walls.

The reinforced concrete (at least 5 cm thick) is laid on top of **TROSIL** or **TROSIL TECH**. Cover the sides of the wall with N-Band to avoid sound-bridges, so that the reinforced concrete floor does not have direct contact with the structural floors or walls.

Alternatively, it is possible to use P-Band, pre-engraved at 50 mm, to facilitate the installation at "L" and reinforced with TNT to prevent breakage.

Exceeding material can be cut after the floor has been laid and prior to fitting the skirting boards.

Before the installation of skirting boards it is advisable to apply our specific tape with an uncoupling function. Then trim the excess, sealing the gaps with a little silicon.

We suggest users to consult the guidelines on the Anit-laying floating floors.





ISOLMASS

A multi-layered product range, with heavy sleeve, laminated with flexible, resilient and sound absorbing materials.

ISOLMASS 22

Composition:

- layer of polyethylene foam (anti-vibration), thickness 3 mm
- heavy layer weighing 4 kg/m²
- layer of polyethylene foam (anti-vibration), thickness **3 mm**

ACCESSORIES

TROCELLEN BAND

Self-adhesive, closed cell, cross-linked polyethylene foam strip used to edge the join between the floor block and the walls.

Types:

N Band - Resilient material adhesive strips for the perimeter insulation of the flooring, to be used for uncoupling acoustically the flooring from the wall. They are joined to the under-screed layer, thus obtaining the containing "tray" into which can be poured the liquid concrete of the screed. **P Band** - Like N type, but pre-engraved at 50 mm, to facilitate the

installation at "L" and reinforced with TNT to prevent breakage.

SELF-ADHESIVE STRIPS					
TYPES	THICKNESS mm	WIDTH mm	LENGTH m		
Ν	3 - 5	150	50		
Р	5	150 - 250	50		

ITEM SPECIFICATIONS

TROCELLEN N

Chemically cross-linked closed cell foam rolls, density 30 kg/m 3 , colour anthracite grey, CFC free.

- Thermal conductivity coefficient at 10 °C (λ -value)= 0,0359 W/mK (0,031 kcal/mh°C)
- Water vapour diffusion factor (μ -value) \ge 2000
- Classified F1, toxicity and opacity of fumes in case of fire, according to NF F 16-101


Resistant to chemical agents, does not rot.

TROCELLEN VN

Physically cross-linked closed cell foam rolls, density 30 kg/m 3 , colour anthracite grey, CFC free.

- Thermal conductivity coefficient at 10 °C (λ -value)= 0,0344 W/mK (0,030 kcal/mh°C)
- Water vapour diffusion factor (μ -value) \ge 2000
- Classified F1, toxicity and opacity of fumes in case of fire, according to NF F 16-101

Resistant to chemical agents, does not rot.







06

TROSIL

TROSIL 4 mm

Chemically cross-linked closed cell polyolefin foam, CFC-free. **TROSIL** 4 mm thick, density 30 kg/m³ Certified sound insulation $\Delta Lw = 28 \text{ dB}$ Apparent dynamic stiffness s't = s' = 73 MN/m³

TROSIL 5 mm

Chemically cross-linked closed cell polyolefin foam, CFC-free. **TROSIL** 5 mm thick, density 30 kg/m³ Certified sound insulation $\Delta Lw = 28 \text{ dB}$ Apparent dynamic stiffness s't = s' = 52 MN/m³

TROSIL 10 mm

Chemically cross-linked closed cell polyolefin foam, CFC-free. **TROSIL** 10 mm thick (available also battened), density 30 kg/m³ Certified sound insulation $\Delta Lw = 36 \text{ dB}$ Apparent dynamic stiffness s't = s' = 19 MN/m³

TROSIL TECH

TROSIL TECH 10 mm

Chemically cross-linked closed cell polyolefin foam, CFC-free. **TROSIL TECH** density 30 kg/m³, laminated with non-woven polyester fiber, total thickness 10 mm, battened. Certified sound insulation $\Delta Lw = 33 \text{ dB}$ Apparent dynamic stiffness s't = 9 MN/m³ Dynamic stiffness s'= 20 MN/m³

ISOLMASS

TROCELLEN ISOLMASS 22

A three-layer composite product for impact and airborne sound insulation of floors and walls. Composed of a charged, polyolefin heavy layer, laminated on both sides with **TROCELLEN** cross-linked PE foam with a thickness of 3 mm. Net weight: $4,2 \text{ kg/m}^2$





INTERNATIONAL LOCATIONS

Lead Plant

TROCELLEN Italia S.p.A.

Sales office Via Dante, 3 20867 Caponago (MB), Italy Ph. +39 02 959 621 Fax +39 02 959 62 235

TROCELLEN GmbH

Mülheimer Straße 26 53840 Troisdorf, Germany Ph. +49 2241 2549000 Fax +49 2241 2549099

TROCELLEN Ibérica S.A.

C/Avila, s/n 28804 Alcalá de Henares, Spain Ph. +34 91 885 55 00 Fax +34 91 885 55 01

insulation@trocellen.com

Polifoam Plastic Processing Co. Ltd

Táblás u. 32 1097 Budapest, Hungary Ph. +36 1 347 98 00 Fax +36 1 280 67 08

TROCELLEN S.E.A. Sdn Bhd

Lot 2213, Kg. Batu 9 Kebun Baru, Jalan Kasawari 42500 Telok Panglima Garang Selangor Darul Ehsan, Malaysia Ph. +60 3 3122 1213 Fax +60 3 3122 1211

TROCELLEN France

Bureau de vente 2 rue de Comméres, Immeuble les Peupliers F-78310 Coignéres, France Ph. +33 (0) 130 85 93 40

TROCELLEN*

Trocellen is the first choice European polyolefin foam-solution provider. Through continuous innovations and successful partnerships we dedicate ourselves to one goal: protecting and providing comfort for people.

After more than 40 years, with 600 employees at seven sites and many cooperating companies, various partner universities, institutes and designers we offer solutions for our business partners in various industries such as construction and insulation, automotive, leisure and professional sport, adhesive tapes, footwear and packaging.

*Trocellen is the member of Furukawa Group.













www.trocellen.com

Download Trocellen App for free from the Official Website

Germar	07° 09′ 0	7° 09' 0 Germa	iny
Spain	03° 21′ 0	3° 21' 0 Spain	
Italy	12° 28′ 0	2° 28′ 0 Italy	
Hungary	19° 02′ 0	9° 02' 0 Hunga	ry
Malaysi	01° 28′ 0	1° 28′ 0 Malays	sia
Japan R	39° 49′ O	9° 49′ 0 Japan	FURUKAW

